Week 5

Dear parents/ carers

Welcome to this week's online learning for reception. We have put each day's learning in one document. Let us know if this is easier for you to look at.

We have laid out the activities in a table so that you can have an idea of the sort of routine you might want to work out. Spread the activities out, repeat them as you see fit.

Children in Reception learn best through **PLAY.** It is important that while learning at home they are still provided with opportunities to play and learn through activities they enjoy. Reading and writing is important and there are lots of ideas and activities for the children to practise these skills but keep these sessions short and fun. Where possible link the writing to their interests, e.g. if they like cars they can draw and describe the car and think about where it will go.

Looking forward to seeing you again soon.

Charlie and the reception team

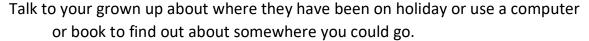
Day	W/b 04.05.2020	Play activities	Phonics (30 mins) Please use RWI website for lessons at times below	High frequency words (5-10 mins)		Maths activities (15 mins)	Book activities (15 mins) The Gruffalo
1	Monday 4 May	Packing for holiday	9.30am - Set 1: v 10.00am - Set 2: air	me	so	Simple patterns AB or BA	Explore it!
	Weekly Learning Challenge: Make your own boardgame						

Journeys Play activity - Monday 4th May

This week let's pretend we are going on holiday together. Have you been on holiday before? Where did you go? How did you get there? Maybe you went on an aeroplane. You could listen to the story 'Emma Jane's aeroplane' here https://www.youtube.com/watch?v=2 EtYZLju4c. Maybe you went on a train. You could listen to the story 'The Train Ride' here https://www.youtube.com/watch?v=wOzEh-gmjuk.

Packing for holiday

Let's pretend we are going on a holiday. Where would you like to go?









Draw a picture of all the things you will need to pack in your suitcase.

Can you write some words too?

Maybe a grown up will even let you pack a small suitcase.



Phonics

There are daily lessons for phonics on Ruth Miskin Training on YouTube.

Set 1 sounds - 9.30am.

Set 2 sounds - 10.00am

Each film is available on YouTube for 24 hours.

You can see the schedule for the weeks ahead if you click on the link below - https://www.ruthmiskin.com/media/filer_public/1b/7d/1b7df13e-4381-4bb5-866b-ac0549394947/ss after easter1.pdf

Today's sounds are:

Set 1	Set 2
V	air

If you don't have access to YouTube find objects in your house that begin with the sound or have the sound in them.






Stretch: vvvvvulture Handwrite: Down a wing, up a wing v- v- v- v- vulture write — down a wing, up a wing

> v - e - t vet v - a - n van





air - that's not fair

f - air fair
h - air hair
ch — air chair
l - air lair

High Frequency Words - Day 1

Children who know all Reception words should read **Year 1** words!

Learn one of these words each day!

No longer than **10/15 minutes**!

Make it fun!

Reception High Frequency Words	Year 1 High Frequency Words		
me	SO		

Write them onto paper and cut them up. **Hide them around your home.**Ask your child to find certain words and bring them back to you.

Play HFW Bingo! Write down some of the words onto a bingo grid and then **read** out the words. Can they find them?

I	ир
we	the
it	go

Get your child to be the bingo caller and read out the words!

Look for and match HFWs in books!

MATHS – Monday 4th May Patterns

Maths Challenge Cards

The maths challenge cards are short activity ideas that can fit into your day and will help your child see maths as fun.

You can repeat each activity as many times as your child wants to. Feel free to change the ideas to suit your child's interests, what you have in your house and their current level of development. If your child wants to represent their thinking on paper let them do so in their own way. For example they might not want to write numbers, but they might want to draw to communicate their mathematical thinking.


Can you make so simple patterns (AB or BA) with objects around the house?

Look at the patterns that I have made.

There are some more ideas as well.

What patterns can you make? Can you take a photo of them?

Maybe you can even draw some patterns Have fun!











Knees, clap, knees, clap, knees, clap Punch left, punch right, left, right, left, right Hands up, hands down, up, down, up, down



Book Activities – Explore it!

This week our book of the week is The Gruffalo by Julia Donaldson and Axel Scheffler. It's all about a mouse who goes for a walk in the wood. What do you think happens?



Today explore the book!

Look at the cover – What is this book all about? Who are the animals in book? Do they have names?

Read through the story or listen to the video on YouTube

https://www.bing.com/videos/search?q=the+gruffalo&&view=detail&mid=A901CE4BFC465C1612BDA901CE4BFC46 5C1612BD&&FORM=VRDGAR&ru=%2Fvideos%2Fsearch%3Fq%3Dthe%2Bgruffalo%26FORM%3DHDRSC3